Technical Service Bulletin Page 1 of 3



No.LA417-001 10 November 2004

Reissue

Please replace the previous edition of this bulletin.

This bulletin supersedes TSB LA417-001/2004 dated 20 October, which should either be destroyed or clearly marked to show it is no longer valid (e.g. with a line across the page).

<b>Subject/ Collectifi</b>	Subject/Concern:	Discovery	3/LR3 -	Headlamp	Masking
----------------------------	------------------	-----------	---------	----------	---------

Models:		
Discovery	All models fitted with	All models fitted with Halogen headlamps. VIN-
3	Halogen headlamps.	range: LA 300000 Onwards

Markets: All Section: 417-01

Section: Lighting - 86

#### Summary:

There are no markings on the headlamp lens to aid the fitment of headlamp masking for Continental driving.

This bulletin has been re-issued to include a specific model qualifier and VIN range.

#### Cause:

**Action:** Should a customer express concern regarding the above, refer to the Service Procedure detailed in this Bulletin.

## Service Instruction

 Using a standard headlamp masking kit, cut out two headlamp masks to the dimensions shown. RHD vehicles, <u>Refer to attached illustration E56962</u> LHD vehicles, <u>Refer to attached illustration E56961</u>

RHD Vehicles (UK Spec)

2 . The following positions indicate the headlamp area to be masked when driving a RHD vehicle in Europe or LHD markets.

Refer to attached illustration E56939

#### LHD Vehicles

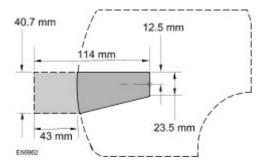
3 . The following positions indicate the headlamp area to be masked when driving a LHD vehicle in the UK or RHD markets.

Refer to attached illustration E56940

## Attached Illustration - E56962

# RHD Discovery 3 Headlamp Mask (x2)

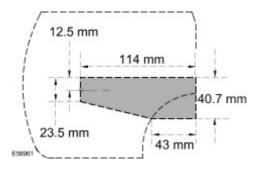
**NOTE:** The center line at the mid-point of the mask narrow section (12.5mm), should be aligned with the center of the headlamp bulb on both headlamps.



#### **Attached Illustration - E56961**

## LHD Discovery 3 Headlamp Mask (x2)

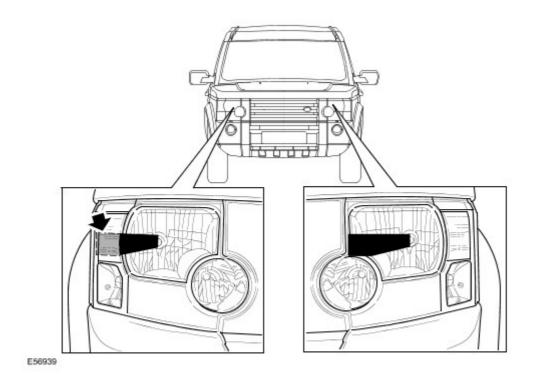
**NOTE:** The center line at the mid-point of the mask narrow section (12.5mm), should be aligned with the center of the headlamp bulb on both headlamps.



## Attached Illustration - E56939

# RHD Vehicles. Discovery 3 Headlamp Mask Positions (for driving in LHD markets)

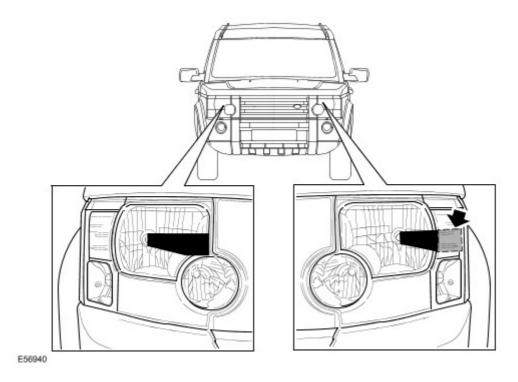
**NOTE:** Carefully trim headlamp mask on drivers side headlamp so that no obstruction of indicator lens exists.



## **Attached Illustration - E56940**

# LHD Vehicles. Discovery 3 Headlamp Mask Positions (for driving in RHD markets)

**NOTE:** Carefully trim headlamp mask on drivers side headlamp so that no obstruction of indicator lens exists.



©2004 LandRover