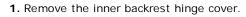
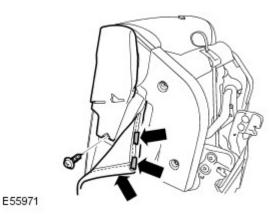
Published: 11-May-2011

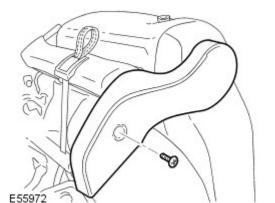
## Seating - Rear Seat Backrest CoverVehicles With: 40/20/40 Split Seat Removal and Installation

## Removal

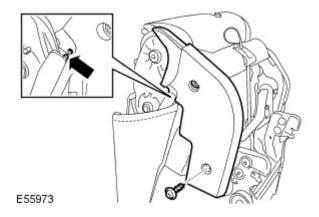


- Release the backrest cover side clip.
- Remove the screw.
- Release the 2 clips.

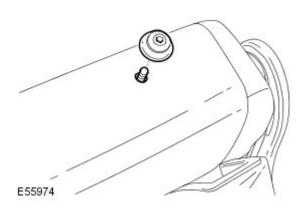




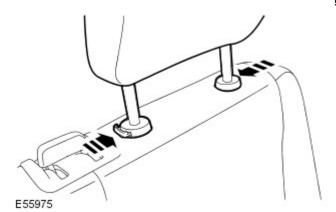
- 2. Remove the outer backrest hinge cover.
  - Remove the screw.



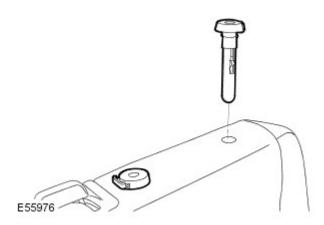
- 3. Remove the rear seat cushion side finisher.
  - Remove the 2 screws.



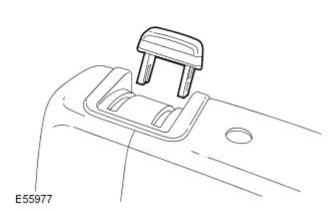
- 4. Remove the luggage strap tether.
  - Remove the Allen bolt.



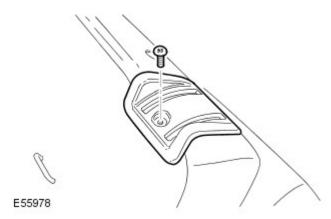
- **5.** Remove the rear seat head restraint.
  - Depress the 2 retaining clips.



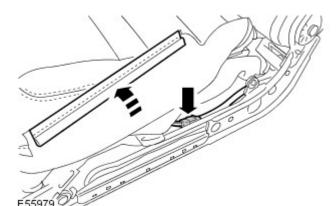
**6.** Remove the rear seat head restraint retaining clips.



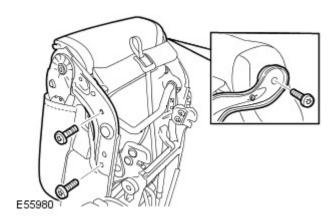
7. Remove the rear seat release handle.



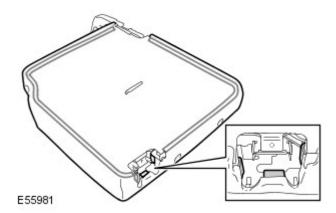
- 8. Remove the rear seat release handle finisher.
  - Remove the screw.



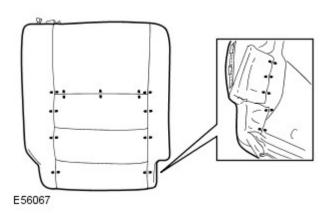
- 9. Disconnect the backrest heater mat electrical connector.
  - Release the rear seat cushion side clip.



- 10. Remove the rear seat backrest assembly.
  - Remove the 3 Torx bolts.



- 11. Release the rear seat backrest cover.
  - Release the 5 clips.



- 12. Remove the rear seat backrest cover.
  - Remove the 16 hog rings.

## Installation

- 1. Install the rear seat backrest cover.
  - Install the 16 hog rings.

- Attach the 4 clips.
- 2. Install the rear seat backrest assembly.
  - Tighten the Torx bolts to 45 Nm (33 lb.ft).
- 3. Connect the backrest heater mat electrical connector.
  - Attach the rear seat cushion side clip.
- **4.** Install the rear seat release handle finisher.
  - Tighten the screw.
- **5.** Install the rear seat release handle.
- **6.** Install the rear seat head restraint retaining clips.
- 7. Install the rear seat head restraint.
- 8. Install the luggage strap tether.
- 9. Install the rear seat cushion side finisher.
  - Tighten the screws.
- 10. Install the outer backrest hinge cover.
  - Tighten the screws.
  - Tighten the screw.
- 11. Install the inner backrest hinge cover.
  - Attach the clips.
  - Tighten the screw.
  - Attach the backrest cover side clip.